Product Datasheet

6-port Full Gigabit Managed PoE Fiber Switch

(ONV-POE33064PFM)



OVERVIEW

The ONV-POE33064PFM is a full gigabit L2+ managed PoE fiber switch independently developed by ONV. It has 4*10/100/1000Base-T adaptive RJ45 ports and 2*100/1000Base-X SFP fiber ports. Port 1-4 can support IEEE 802.3 af/at PoE standard. Single-port PoE power up to 30W, and the max PoE output power is 65W (at-130W). A PoE power supply device can automatically detect and recognize the power-receiving equipment that meets the standard and supplies power through the network cable. It can supply power to POE terminal equipment such as wireless AP, IP camera, VoIP phone, building visual access control intercom, etc. through a network cable to meet the network environment that needs a high-density PoE power supply. It is suitable for hotels, campuses, parks, shopping malls, scenic spots, hospitals, factory dormitories, and small and medium-sized enterprises.

The ONV-POE33064PFM has L2+ full network management function. support IPV4/ IPV6 management, static route full line rate forwarding, security protection mechanism, complete ACL/QoS policy, and rich VLAN function, and is easy to manage and maintain. Supports multiple network redundancy protocols STP/RSTP/MSTP (<50ms) and (ITU-T G.8032) ERPS to improve link backup and network reliability. When a one-way network fails, communication can be quickly

restored to ensure important Uninterrupted communication for applications. According to the actual application requirements, you can configure multiple application services such as PoE power management, port traffic control, VLAN division, and SNMP through the Web network management mode.

FEATURE

■ Gigabit access, gigabit SFP port uplink

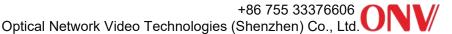
- Support non-blocking wire-speed forwarding.
- ♦ Support full-duplex based on IEEE802.3x and half-duplex based on Backpressure.
- ♦ Support 10/100/1000M RJ45 port and Gigabit SFP port combination, which enables users to flexibly build networking to meet the needs of various scenarios.

■ Intelligent PoE power supply

- PoE port support priority. When the remaining power is insufficient, priority is given to ensuring the power supply of high-priority ports to avoid equipment overload.
- 4*10/100/1000Base-T RJ45 ports support PoE power supply to meet the PoE power supply needs of security monitoring, conference call systems, wireless coverage, and other scenarios.
- The POE network management function can be configured through the network management to realize PoE port power allocation, priority setting, port power status viewing, time scheduling, etc.
- ♦ IEEE 802.3 af/at PoE standard automatically identifies PoE devices for power supply without damaging non-PoE devices. The max PoE output power is 65W, and the max single-port PoE output power is 30W.

Strong business processing capability

Support ERPS ring network and STP/RSTP/MSTP to eliminate layer 2 loops and realize link backup.



- ♦ IEEE 802.1Q VLAN, user can divide VLAN according to needs, and support QinQ configuration.
- Static aggregation and dynamic aggregation, increase link bandwidth, realize load balancing, link backup, and improve link reliability.
- ♦ Support QoS, port-based, 802.1P-based, and DSCP-based three priority modes and four queue scheduling algorithms: Equ, SP, WRR, SP+WRR.
- Support ACL to filter data packets by configuring matching rules, processing operations, and time permissions, and provide flexible security access control strategies.
- ♦ Support IGMP V1/V2 multicast protocol, and IGMP Snooping meets the needs of multi-terminal high-definition video surveillance and video conferencing access.

Security

- ♦ Support port isolation.
- ♦ Support port broadcast storm suppression.
- ♦ Support IP+MAC+port+VLAN quadruple flexible combination binding function.
- Support 802.1X authentication to provide authentication functions for LAN computers, and control the authorization status of controlled ports according to the authentication results.

■ Stable and reliable

- ♦ CCC, CE, FCC, RoHS.
- ♦ The user-friendly panel can show the device status through the LED indicator of PWR, PoE, and Link.
- ♦ Using self-developed power supply with high redundancy design provides long-term and stable PoE power output.
- ♦ Low power consumption, no fan, galvanized steel metal casing, excellent heat dissipation to ensure the stable operation of the switch.

■ Easy O&M management

♦ CPU monitoring, memory monitoring, Ping detection, cable length detection.

- ♦ HTTPS, SSLV3, SSH V1/V2, and other encryption methods make management more secure.
- ◇ RMON, system logs, and port traffic statistics facilitate network optimization and transformation.
- ♦ Support LLDP, facilitates the network management system to query and determine the communication status of the link.
- ♦ Support diverse management and maintenance methods such as Web network management,
 CLI command line (Console, Telnet), SNMP (V1/V2/V3), Telnet, etc.

TECHNICAL SPECIFICATION

Model	ONV-POE33064PFM	ONV-POE33064PFM-at
Interface Characteristics		
	1*Console RS232 port (115200,N,8	,1)
Fixed Port	2*100/1000Base-X uplink SFP ports	s (Data)
	4*10/100/1000Base-T PoE ports (D	ata /Power)
Ethernet Port	Port 1-4 can support 10/100/1000Ba	ase-T auto-sensing, full/ half duplex
Eulemet Fort	MDI/ MDI-X self-adaption	
Twisted Pair	10BASE-T: Cat3,4,5 UTP(≤100 met	ers)
Transmission	100BASE-TX: Cat5 or later UTP(≤1	00 meters)
Hallottiloolott	1000BASE-T: Cat5e or later UTP(≤	100 meters)
	Gigabit SFP optical fiber interface, of	default no include optical modules
SFP Slot Port	(optional single-mode/ multi-mode, s	single fiber/ dual fiber optical module.
	LC)	
Optical Cable/	Multi-mode: 850nm /0-550m	
Distance	Single-mode: 1310nm /0-40km, 155	0nm /0-120km.
Chip Parameter		
Network	L2+	
Management Type		

Network Protocol	IEEE802.3 10BASE-T, IEEE802.3i 10Base-T, IEEE802.3u 100Base-TX		
Network Frotocor	IEEE802.3ab 1000Base-T, IEEE802.3z 1000Base-X, IEEE802.3x		
Forwarding Mode	Store and Forward(Full Wire Speed)		
Switching Capacity	16Gbps (Non-blocking)		
Forwarding	5.95Mpps		
Rate@64byte	3.93Wpps		
MAC	8K		
Buffer Memory	4M		
Jumbo Frame	10K		
LED Indicator	Power: PWR (Green), Network: Link (Yellow), Fiber port: L/A (Green),		
LED IIIdicator	PoE: PoE (Green)	PoE: PoE (Green)	
Reset Switch	Yes, One-button factory reset		
PoE & Power Supply			
PoE Port	Port 1 to 4		
	Total power limit of PoE power supply		
PoE Management	PoE output power allocation, on/off & af/at		
FOL Management	PoE working status, Delay start of power supply		
	PoE output priority configuration, Scheduling of PoE operation and time		
Power Supply Pin	1/2 (+) 3/6 (-)		
Max Power Per Port	30W, IEEE 802.3 af/at		
Total PWR / Input	65W/ (AC100-240V)	130W /(AC100-240V)	
Voltage	03VV/ (AC100-240V)	130VV /(AC100-240V)	
Power Consumption	Standby<6W, Full load<60W	Standby<8W, Full load<120W	
Power Supply	Built-in power supply,	Built-in power supply, AC100~240V	
i ower Suppry	AC100~240V 50-60Hz 1.0A	50-60Hz 2.3A	
Physical Parameter			
Operation TEMP /	/ -20°C~+55°C, 5%~90% RH Non condensing		
Humidity	25 0 .00 0, 070 0070 141 14011		

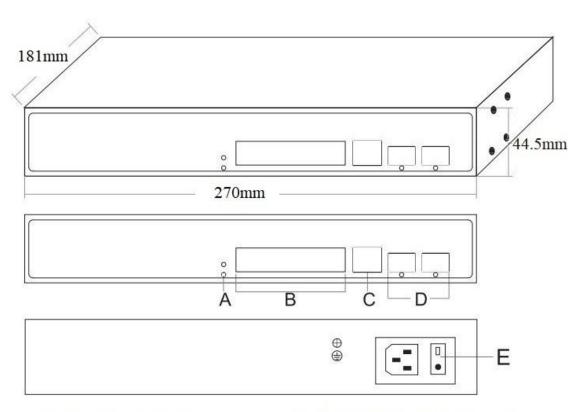
Storage TEMP / Humidity	-40°C~+75°C, 5%~95% RH Non condensing
Dimension (L*W*H)	270*181*44.5mm
Net /Gross Weight	<1.5kg / <2.0kg
Installation	Desktop, wall mount, 19-inch 1U cabinet mount
Certification & Warra	nty
Lightning Protection	Lightning protection: 4KV 8/20us, Protection level: IP30
Certification	CCC, CE mark, commercial, CE/LVD EN62368-1, FCC Part 15 Class B, RoHS
Warranty	3 years, lifelong maintenance.
Network Managemen	t Features
	IEEE802.3x flow control (Full duplex)
	Port temperature protection settings
Interface	Broadcast storm suppression based on port rate
ппенасе	Port EEE green Ethernet energy-saving configuration
	Limit the rate of packet traffic on incoming and outgoing ports, with mini
	granularity of 64 Kbps
	ARP protocol, max entries 1024
	Static routing/ default routing, max entries 128
Layer 3 Features	L2+ network management function, IPV4/IPV6 management
	L3 software routing non-line-speed forwarding supports communication
	between different network segments and different VLAN
	Protocol-based VLAN, MAC address-based VLAN
VLAN	Voice VLAN, QinQ configuration, Port-based VLAN(4K), IEEE802.1q
	Support three types of port configuration: Access, Trunk, and Hybrid
Port Aggregation	LACP dynamic aggregation, static aggregation
- orchiggrogation	Max 3 aggregation groups and 8 ports per group
Spanning Tree	STP (IEEE802.1d), RSTP (IEEE802.1w), MSTP (IEEE802.1s)
Ring Network	G.8032 (ERPS), 255 rings at most, max 254 devices per ring. recovery

5 / 1	
Protocol	time less than 20ms
	MLD Snooping v1/v2, Multicast VLAN
Multicast	IGMP Snooping v1/v2, Max 1024 multicast groups, User quick exit
	mechanism
Port Mirroring	Bidirectional traffic mirroring basic ports
	Diff-Serv QoS, Priority mark/ remark
QoS	Queue scheduling algorithm (SP, WRR, SP+WRR)
Qus	Flow-based rate limiting, Flow-based packet filtering
	8*Output queues of each port, 802.1p/ DSCP priority mapping
	Supports ACL delivery based on port and VLAN.
	The L2-L4 packet filtering function can match the first 80 bytes of the
ACL	packet and provide filtering based on source MAC address, destination
	MAC address, source IP address, destination IP address, IP protocol type,
	TCP/UDP port, TCP/UDP port range, VLAN Wait to define the ACL.
	Port broadcast message suppression
	AAA& RADIUS& TACACS+ certification
	SSL ensures data transmission security
	Limit the number of MAC addresses learned
	ARP packet rate limit, ARP intrusion detection
Security	Port isolation, Anti-DoS attack, Host data backup
	Quadruple binding function of IP+MAC+VLAN+port
	User hierarchical management and password protection
	SSH 2.0 provides a secure encrypted channel for user login
	MAC addresses the black hole, IP source addresses protection
	IEEE802.1X authentication/ centralized MAC address authentication
DHCP	DHCP Client, DHCP Snooping, DHCP Server, DHCP Relay
	Link Layer Discovery Protocol (LLDP)
Management	one click recovery, Cable length status detection
	ONV NMS platform cluster management (LLDP+SNMP)

	NTP clock, Ping detection, Web network management (https)
	FTP, TFTP, Xmodem, SFTP file upload and download management
	Console/ AUX Modem/ Telnet/ SSH2.0, CLI command line configuration
	System work log, SNMP V1/V2/V3, View CPU real-time utilization status
	Category 5 Ethernet network cable
	Web browser: Mozilla Firefox 2.5 or higher, Google browser chrome V42
System	or higher, Microsoft Internet Explorer10 or later
	TCP/IP, network adapter, and network operating system (such as Microsoft
	Windows, Linux, or Mac OS X) installed on each computer in a network

www.onvcom.com

DIMENSION



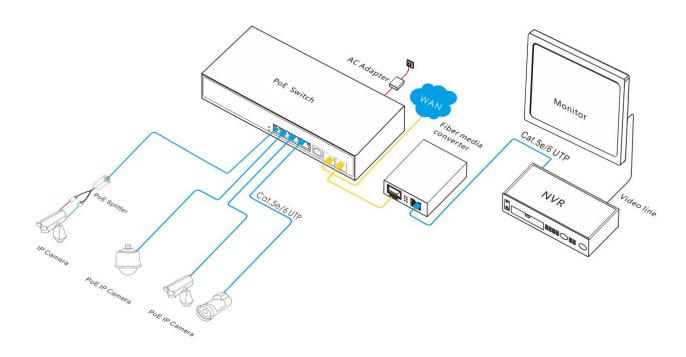
A. Working indicator B. 4*10/100/1000M PoE ports

C. Console port

D. 2*100/1000M SFP ports

E. Power input port AC100-240V, 50/60Hz

APPLICATION



ORDERING INFORMATION

Model	Description	Built-in Power Supply
ONV-POE33064PFM	L2+ managed PoE fiber switch with 4*10/100/1000M RJ45 ports and 2*100/1000M SFP ports. Port 1-4	65W
ONV-POE33064PFM-at	support IEEE 802.3 af/at PoE standard. Compatible with 1U/19-inch cabinet mounts.	130W
Note: The optical module is not included by default and needs to be purchased separately.		

PACKING LIST

Packing List	Content	Qty	Unit
	6-port full gigabit managed PoE switch	1	SET
	AC Power Cable	1	PC
	RJ45-DB9 Line	1	PC
	Mounting Kits(Hanging Ear)	1	SET
	User Guide	1	PC
	Warranty Card	1	PC

OPTICAL MODULE

Product	Model	Description	Unit
1.25G Optical Module	2630	SFP optical module, 1.25G, multi mode dual fiber 850nm, transmission distance: 550m, LC interface. supports DDM function and hot plugging.	PC
	2632	SFP optical module, 1.25G, single-mode dual fiber 1310nm, transmission distance: 20km, LC interface. supports DDM function and hot plugging.	PC
	2612-T	SFP optical module, 1.25G, single-mode single fiber TX1310nm/RX1550nm, transmission distance: 20km, LC interface. supports DDM function and hot plugging.	PC
	2613-R	SFP optical module, 1.25G, single-mode single fiber TX1550nm/RX1310nm, transmission distance: 20km, LC interface. supports DDM function and hot plugging.	PC
	2612-T-SC	SFP optical module, 1.25G, single-mode single fiber TX1310nm/RX1550nm, transmission distance: 20km, SC interface. supports DDM function and hot plugging.	PC

		www.onvcom.com	
		SFP optical module, 1.25G, single-mode single fiber TX1550nm/	
	2613-R-SC	RX1310nm, transmission distance: 20km, SC interface. supports	PC
		DDM function and hot plugging.	
Power	2633	1.25G SFP optical module transfers to 10/100/1000M RJ45 port.	PC
Module	2000	1.200 of 1 optical module transfers to 10/100/1000/vi 1040 port.	10

RELATED PRODUCT

Model	Description
ONV-POE33010PFM	L2+ managed PoE fiber switch with 8*10/100/1000M RJ45 ports and and
	2*10/1000M SFP slot ports. Port 1-8 can support IEEE 802.3 af/at PoE
	standard. Built-in 130W power supply.
	L2+ managed PoE fiber switch with 10*10/100/1000M RJ45 ports and
ONV-POE33148PFM	4*10/1000M SFP slot ports. Port 1-8 can support IEEE 802.3 af/at PoE
	standard. Built-in 130W power supply.
ONV-POE33026PFM	L2+ managed PoE fiber switch with 24*10/100/1000M RJ45 ports and
	2*100/1000M SFP combo ports. Port 1-24 can support IEEE 802.3 af/at PoE
	standard. Built-in 400W power supply.
	L2+ managed PoE fiber switch with 24*10/100/1000M RJ45 ports and
ONV-POE33028PFM	4*100/1000M SFP slot ports. Port 1-24 can support IEEE 802.3 af/at PoE
	standard. Built-in 400W power supply.
ONV-POE36036PFM	L2+ managed PoE fiber switch with 24*10/100/1000M RJ45 ports and
	8*100/1000M SFP slot ports and 4*1/10G SFP+ slot ports. Port 1-24 can
	support IEEE 802.3 af/at PoE standard. Built-in 400W power supply.

CONTACT US

ONV Optical Network Video Technologies (Shenzhen) Co., Ltd.

Tel: 0086-755-33376606

Fax: 0086-755-33376608

WeChat: ONV-PoE-IoT

Email: onv@onv.com.cn

Skype: onv@onv.com.cn

Website: www.onvcom.com

Headquarter Address: Room 1003, Block D, Terra Building, Futian District, Shenzhen, China

Factory Address: Floor 4-6, Building A, Senyutai Industrial Park, No. 111, Huaning Road, Xinshi

Community, Dalang Street, Longhua District, Shenzhen, China