Product Datasheet

52-port Full Gigabit Managed PoE Fiber Switch

(ONV-POE33052PFM)



OVERVIEW

The ONV-POE33052PFM is a Gigabit L2+ managed PoE switch independently developed by ONV. It has 48*10/100/1000Base-T adaptive RJ45 ports and 4*100/1000Base-X SFP slot ports. Port 1-48 can support IEEE 802.3 af/at PoE standard, and single-port PoE power up to 30W. As a PoE power supply device, it can automatically detect and identify powered devices that meet standards and power them through network cables. It can power PoE terminal equipment such as wireless AP, IP camera, Internet telephone, and building visual access control intercoms through network cables to meet network environments that require high-density PoE power supply. It is suitable for hotels, campuses, parks, supermarkets, scenic spots, factory dormitories, and SMB small and medium-sized enterprises to establish cost-effective networks.

The ONV-POE33052PFM has L2+ network management functions. It supports IPV4 management and static routing forwarding, complete security protection mechanisms, complete ACL/QoS policies, and rich VLAN functions, making it easy to manage and maintain. Supports multiple network redundancy protocols STP/RSTP/MSTP (<50ms) to improve link backup and network reliability. When a one-way network fails, communication can be quickly restored to ensure uninterrupted communication of important transmissions. According to application needs, PoE power supply management, port flow control, VLAN division, QoS, and other application service configurations can be performed through network management methods such as Web, CLI, SNMP, and Telnet.

FEATURE

■ Gigabit line speed access, optical port uplink

- ♦ Support non-blocking line-speed forwarding for smoother transmission.
- ♦ Support IEEE 802.3x full-duplex flow control and Backpressure half-duplex flow control.
- Support Gigabit Ethernet port and Gigabit SFP port uplink combination, which facilitates users' flexible networking and meets the networking needs of various scenarios.

■ Intelligent PoE power supply

- Comply with IEEE 802.3 af/at PoE power supply standard, automatically identify PoE equipment for power supply.
- 48*10/100/1000Base-T RJ45 ports support PoE power to meet the power supply needs of security monitoring, conference call systems, wireless coverage, and other scenarios.
- ◇ PoE ports support priority mechanism. When the remaining power is insufficient, priority is given to ensuring the power supply of high-priority ports to avoid equipment overload.
- Support PoE network management function, which can realize power allocation of each PoE port, priority setting, port power status viewing, time scheduling, etc. through network management configuration.

Strong business processing capability

- Support IEEE 802.1Q VLAN and protocol VLAN, users can flexibly divide VLAN according to needs.
- ♦ Ring network STP/RSTP/MSTP spanning tree protocol eliminates layer 2 loops and realizes link backup.
- ♦ Support QoS, three priority modes based on port, 802.1P-based and DSCP-based, and four queue scheduling algorithms: Equ, SP, WRR, and SP+WRR.



- Support ACL to filter data packets by configuring matching rules, processing operations, and time permissions to provide flexible security access control strategies.
- ♦ Support IGMP V1/V2 multicast protocol and IGMP Snooping to meet the needs of multi-terminal high-definition video surveillance and video conferencing access.
- Static aggregation and dynamic aggregation effectively increase link bandwidth, achieve load balancing, and link backup, and improve link reliability.

Security

- ♦ Support port isolation.
- Support port broadcast storm suppression.
- ♦ Support IP+MAC+port+VLAN quadruple flexible combination binding function.
- Support 802.1X authentication to provide authentication functions for LAN computers, and control the authorization status of controlled ports according to the authentication results.

Stable and reliable

- ♦ CCC, CE, FCC, RoHS.
- The user-friendly panel can show the device status through the LED indicator of PWR, PoE, and Link.
- Using self-developed power supply with high redundancy design provides long-term and stable PoE power output.
- ♦ Low power consumption, with fan, galvanized steel metal casing, excellent heat dissipation to ensure the stable operation of the switch.

■ Easy O&M management

- ♦ CPU monitoring, memory monitoring, Ping detection, cable detection.
- ♦ HTTPS, SSLV3, SSH V1/V2 and other encryption methods make management more secure.
- ♦ RMON, system logs, and port traffic statistics facilitate network optimization and

transformation.

- ♦ LLDP facilitates the network management system to query and determine the communication status of the link.
- Web network management, CLI (Console, Telnet), SNMP (V1/V2/V3), Telnet and other diversified management and maintenance methods.

TECHNICAL SPECIFICATION

| Model | ONV-POE33052PFM | |
|---------------------------|---|--|
| Interface Characteristics | | |
| | 1*Console RS232 port (115200,N,8,1) | |
| Fixed Port | 4*100/1000Base-X uplink SFP ports (Data) | |
| | 48*10/100/1000Base-T PoE ports (Data /Power) | |
| Ethernet Port | Port 1-48 can support 10/100/1000Base-T(X) auto-sensing, full/ half | |
| Ethernet Port | duplex MDI/ MDI-X self-adaption | |
| Turisted Dair | 10BASE-T: Cat3,4,5 UTP(≤100 meters) | |
| Twisted Pair Transmission | 100BASE-TX: Cat5 or later UTP(≤100 meters) | |
| Transmission | 1000BASE-T: Cat5e or later UTP(≤100 meters) | |
| | Gigabit SFP optical fiber interface, default no include optical modules | |
| SFP Slot Port | (optional single-mode/ multi-mode, single fiber/ dual fiber optical | |
| | module. LC) | |
| Optical Cable/ | Multi-mode: 850nm /0-550m | |
| Distance | Single-mode: 1310nm /0-40km, 1550nm /0-120km. | |
| Chip Parameter | | |
| Network | | |
| Management Type | L2+ | |
| Natural D. L. | IEEE802.3 10BASE-T, IEEE802.3i 10Base-T,IEEE802.3u 100Base-TX | |
| Network Protocol | IEEE802.3ab 1000Base-T, IEEE802.3z 1000Base-X, IEEE802.3x | |
| Forwarding Mode | Store and Forward(Full Wire Speed) | |

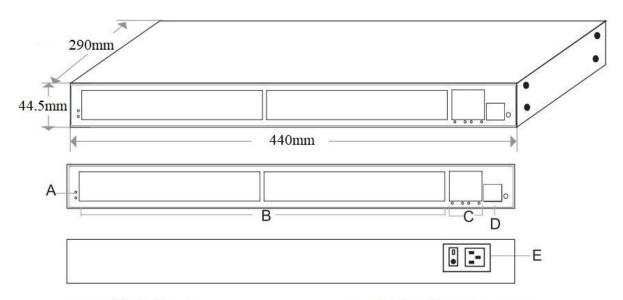
| Switching Capacity | 104Gbps (Non-blocking) | |
|---------------------------|--|--|
| Forwarding Rate@64byte | 77.38Mpps | |
| CPU | 750MHz | |
| DRAM | 1G | |
| FLASH | 256M | |
| MAC | 16K | |
| Buffer Memory | 12M | |
| Jumbo Frame | 10K | |
| LED Indicator | Power: PWR (Yellow), System: SYS (Yellow) | |
| LLD Indicator | Network: Link/Act (Yellow), PoE: PoE (Green), Fiber port: L/A(Green) | |
| Reset Switch | Yes, One-button factory reset | |
| PoE & Power Supply | | |
| PoE Port | Port 1 to 48 | |
| | Port PoE output priority configuration | |
| PoE Management | PoE power supply total power limit configuration | |
| 1 OE Management | PoE work and time scheduling, Port PoE working status display | |
| | Port PoE output power distribution, PoE on/off, af/at power distribution | |
| Power Supply Pin | 1/2(+) 3/6(-) | |
| Max Power Per Port | 30W, IEEE 802.3 af/at | |
| Total PWR / Input Voltage | 600W/ (AC100-240V) | |
| Power Consumption | Standby<22W, Full Load<600W | |
| Power Supply | Built-in power supply, AC100~240V 50-60Hz, 6.6A | |
| Physical Parameter | | |
| Operation TEMP / | 20°C=+55°C 5%~00% PH Non condensing | |
| Humidity | -20°C~+55°C, 5%~90% RH Non condensing | |
| Storage TEMP / | -40°C~+75°C, 5%~95% RH Non condensing | |

| Humidity | | |
|-----------------------------|---|--|
| Dimension (L*W*H) | 440*290*44.5mm | |
| Net /Gross Weight | <5.0kg / <5.5kg | |
| Installation | Desktop, 19-inch 1U cabinet | |
| Certification & Warra | nty | |
| Lightning Protection | Lightning protection: 4KV 8/20us, Protection level: IP30 | |
| Contitiontion | CCC, CE mark, commercial, CE/LVD EN62368-1, FCC Part 15 Class B, | |
| Certification | RoHS | |
| Warranty | 3 years, lifelong maintenance. | |
| Network Management Features | | |
| | IEEE802.3x flow control (Full duplex) | |
| | Broadcast storm suppression based on port rate | |
| Interface | Port real-time traffic management (Flow Interval) | |
| | Limit the rate of packet traffic on incoming and outgoing ports, with | |
| | mini granularity is 16Kbps and max is 1Gbps | |
| Layer 3 Features | IPV4 static route/default route, max entries 128 | |
| Layer o'r dataros | L2+ network management function, ARP protocol, max 1024 entries | |
| VLAN | Port-based VLAN (4K), VLAN based on the protocol | |
| V L7 (IV | IEEE802.1q, Port configuration of Access, Trunk, Hybrid | |
| Port Aggregation | LACP dynamic aggregation, static aggregation | |
| r ort/iggrogation | Max 26 aggregation groups and 8 ports per group | |
| Spanning Tree | STP (IEEE802.1d), RSTP (IEEE802.1w), MSTP (IEEE802.1s) | |
| Multicast | Multicast VLAN, User quick exit mechanism | |
| Waltioast | IGMP Snooping v1/v2, Max 1024 multicast groups | |
| Port Mirroring | Bidirectional data mirroring based on port | |
| | Queue scheduling algorithm (SP, WRR, SP+WRR) | |
| QoS | Flow-based rate limiting, Flow-based packet filtering | |
| 200 | Flow-based based redirection, 8*Output queues of each port | |
| | 802.1p/ DSCP priority mapping, Diff-Serv QoS, Priority Mark/ Remark | |

| | Port-based and VLAN-delivered ACL |
|------------|---|
| 4.01 | The L2-L4 packet filtering function can match the first 80 bytes of the |
| | packet and provide information based on source MAC address, |
| ACL | destination MAC address, source IP address, destination IP address, IP |
| | protocol type, TCP/UDP port, TCP/UDP port range, and VLAN Wait to |
| | define the ACL. |
| | ARP intrusion detection function |
| | ARP message rate limiting function |
| | Port-based IEEE802.1X certification |
| | Port broadcast message suppression |
| | SSL ensures data transmission security |
| Security | Port isolation, IP source address protection |
| | Host data backup mechanism, Anti-DoS attack |
| | Limit on the number of MAC addresses learned |
| | AAA&RADIUS certification, MAC address black hole |
| | User hierarchical management and password protection |
| | SSH 2.0 provides a secure encrypted channel for user login |
| DHCP | DHCP Client, DHCP Snooping, DHCP Server |
| | Web network management (https) |
| | View CPU real-time utilization status |
| | Link Layer Discovery Protocol (LLDP) |
| Management | NTP clock, SNMP V1/V2/V3, System work log |
| Management | One click recovery, Ping detection, Cable status check |
| | ONV NMS platform cluster management (LLDP+SNMP) |
| | Console/ AUX Modem/ Telnet/ SSH2.0 and CLI configuration |
| | FTP, TFTP, Xmodem, SFTP file upload and download management |
| | Category 5 and above Ethernet cables |
| System | Web browser: Mozilla Firefox 2.5 or higher, Google Chrome V42 or |
| | higher, Microsoft Internet Explorer 10 or higher |
| | |

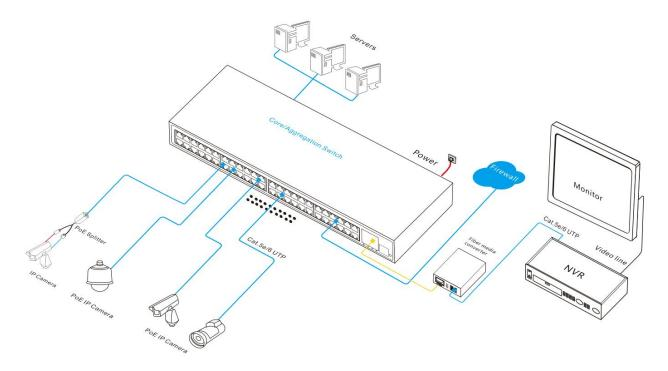
TCP/IP, network adapters, and network operating systems (such as Microsoft Windows, Linux, or Mac OS X) are installed on each computer in the network over Category 5 and above Ethernet cables.

DIMENSION



- A. Working indicator
- C. 4*100/1000M SFP ports
- E. Power input port AC100-240V, 50/60Hz
- B. 48*10/100/1000M PoE ports
- D. Console port

APPLICATION



ORDERING INFORMATION

| Model | Description | Power Supply |
|--|--|--------------|
| | L2+ managed PoE switch with 48*10/100/1000M | |
| | RJ45 ports and 4*100/1000M SFP fiber ports. Port | |
| ONV-POE33052PFM | 1-48 can support IEEE 802.3 af/at PoE standard. | 600W |
| | Built-in power supply and support 1U/19-inch | |
| | cabinet mount. | |
| Note: Does not include optical module and purchase additionally as needed. | | |

PACKING LIST

| | Content | Qty | Unit |
|--------------|---|-----|------|
| Packing List | 52-port full gigabit managed PoE switch | 1 | SET |
| | AC Power Cable | 1 | PC |
| | RJ45-DB9 Line | 1 | PC |
| | Mounting Kits(Hanging Ear) | 1 | SET |
| | User Guide | 1 | PC |
| | Warranty Card | 1 | PC |

OPTICAL MODULE

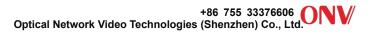
| Product | Model | Description | Unit |
|----------------------------|--------|--|------|
| 1.25G Optical Module | 2630 | SFP optical module, 1.25G, multi-mode dual fiber 850nm, transmission distance: 550m, LC interface. supports DDM function and hot plugging. | PC |
| | 2632 | SFP optical module, 1.25G, single-mode dual fiber 1310nm, transmission distance: 20km, LC interface. supports DDM function and hot plugging. | PC |
| | 2612-T | SFP optical module, 1.25G, single-mode single fiber TX1310nm/ | PC |

| | | RX1550nm, transmission distance: 20km, LC interface. supports | |
|-----------------|-----------|---|----|
| | | DDM function and hot plugging. | |
| | | SFP optical module, 1.25G, single-mode single fiber TX1550nm/ | |
| | 2613-R | RX1310nm, transmission distance: 20km, LC interface. supports | PC |
| | | DDM function and hot plugging. | |
| | | SFP optical module, 1.25G, single-mode single fiber TX1310nm/ | |
| | 2612-T-SC | RX1550nm, transmission distance: 20km, SC interface. supports | PC |
| | | DDM function and hot plugging. | |
| | | SFP optical module, 1.25G, single-mode single fiber TX1550nm/ | |
| | 2613-R-SC | RX1310nm, transmission distance: 20km, SC interface. supports | PC |
| | | DDM function and hot plugging. | |
| Power Module | 2633 | 1.25G SFP optical module transfers to 10/100/1000M RJ45 port. | PC |

www.onvcom.com

RELATED PRODUCT

| Model | Description |
|-----------------|---|
| | L2+ managed PoE fiber switch with 18*10/100/1000M RJ45 ports and |
| ONV-POE33018PFM | 2*10/1000M SFP ports. Port 1-16 can support IEEE 802.3 af/at PoE |
| | standard. Built-in 250W power supply. |
| | L2+ managed PoE fiber switch with 24*10/100/1000M RJ45 ports and |
| ONV-POE36028PFM | 4*1/10G SFP ports. Port 1-24 can support IEEE 802.3 af/at PoE |
| | standard. Built-in 400W power supply. |
| | L2+ managed PoE fiber switch with 24*10/100/1000M RJ45 ports and |
| ONV-POE36036PFM | 8*100/1000M SFP ports and 4*1/10G SFP+ ports. Port 1-24 can support |
| | IEEE 802.3 af/at PoE standard. Built-in 400W power supply. |
| ONV-POE36048PFM | L2+ managed PoE fiber switch with 48*10/100/1000M RJ45 ports and |
| | 4*1/10G SFP+ ports. Port 1-48 can support IEEE 802.3 af/at PoE |
| | standard. Built-in 600W power supply. |



CONTACT US

ONV Optical Network Video Technologies (Shenzhen) Co., Ltd.

Tel: 0086-755-33376606

Fax: 0086-755-33376608

WeChat: ONV-PoE-IoT

Email: onv@onv.com.cn

Skype: onv@onv.com.cn

Website: www.onvcom.com

Headquarter Address: Room 1003, Block D, Terra Building, Futian District, Shenzhen,

China

Factory Address: Floor 4-6, Building A, Senyutai Industrial Park, No. 111, Huaning Road,

Xinshi Community, Dalang Street, Longhua District, Shenzhen, China

