Product Datasheet

16-port Gigabit Managed Industrial PoE Switch

(ONV-IPS33168PFM)



OVERVIEW

The ONV-IPS33168PFM is a Gigabit managed industrial PoE switch independently developed by ONV. It has 8*100/1000Base-X SFP fiber ports and 8*10/100/1000Base-T adaptive RJ45 ports. Port 1-8 can support IEEE 802.3 af/at PoE standard and the single-port PoE power up to 30W. As a PoE power supply device, it can automatically detect and recognize power-compliant devices that meet the standard and supply power through the network cable. It can supply power to PoE terminal equipment such as wireless AP, IP camera, VoIP, and industrial sensors through the network cable, and meet the network environment that needs a high-density PoE power supply. It is suitable for intelligent transportation, rail transit, power industry, mining, petroleum, and industrial scenes such as shipping, metallurgy, and green energy construction forming a cost-effective, stable, and reliable communication network.

The ONV-IPS33168PFM has L2+ network management function, supports IPV4/ IPV6

management, static route forwarding, security protection mechanism, ACL/QoS policy, and VLAN, and is easy to manage and maintain. Support multiple network redundancy protocols STP/RSTP/MSTP(<50ms) and (ITU-T G.8032) ERPS(<20ms) to improve link backup and network reliability. When a one-way network fails, communication can be quickly restored to ensure important uninterrupted communication for applications. According to the actual application requirements, you can configure multiple application services such as PoE power management, port traffic control, VLAN division, and SNMP through the Web network management mode.

FEATURE

Gigabit access

- Support non-blocking wire-speed forwarding.
- ♦ Support full-duplex based on IEEE802.3x and half-duplex based on Backpressure.
- Support Gigabit RJ45 port and SFP fiber port combination, which enables users to flexibly build networking to meet the needs of various scenarios.

■ Smart PoE power supply

- PoE network management, realize PoE port power allocation, priority setting, port power status viewing, time scheduling, etc.
- ◇ Comply with IEEE 802.3 af/at PoE standard, automatically identify PoE devices for power supply, and not damage non-PoE devices.
- ◇ PoE port support priority. When the remaining power is insufficient, priority is given to ensuring the power supply of high-priority ports to avoid equipment overload.
- ♦ 8*10/100/1000Base-T RJ45 ports support PoE power, meeting the PoE power requirements of security monitoring, industrial automation systems, wireless coverage and other scenarios.

Strong business processing ability

Support ERPS ring network and STP/RSTP/MSTP to eliminate layer 2 loops and realize link backup.



- Support IEEE802.1Q VLAN, Users can flexibly divide VLAN, Voice VLAN, and QinQ configuration according to their needs.
- Support static and dynamic aggregation to effectively increase link bandwidth, realize load balancing, link backup, and improve link reliability.
- Support QoS, port-based, 802.1P-based and DSCP-based three priority modes and four queue scheduling algorithms: Equ, SP, WRR, and SP+WRR.
- Support ACL to filter data packets by configuring matching rule processing operations and time permissions, and provide flexible security access control policies.
- ♦ Support IGMP V1/V2/V3 multicast protocol, IGMP Snooping meets multi-terminal high-definition video surveillance and video conference access requirements.

Security

- Port isolation and storm control.
- ♦ Support IP+MAC+port+VLAN quadruple flexible combination binding function.
- Support 802.1X authentication to provide authentication functions for LAN computers, and control the authorization status of controlled ports according to the authentication results.

■ Stable and reliable

- ♦ CCC, CE, FCC, RoHS.
- The user-friendly panel can show the device status through the LED indicator of PWR, SYS, Link, L/A, and PoE.
- ♦ Low power consumption, aluminum alloy housing, and excellent heat dissipation to ensure stable operation of the switch.

■ Easy O&M management

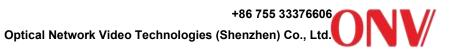
- ♦ CPU monitoring, memory monitoring, Ping detection, and cable detection.
- ♦ HTTPS, SSLV3, SSH V1/V2, and other encryption methods make management more secure.
- ♦ RMON, system logs, and port traffic statistics facilitate network optimization and transformation.



- ♦ LLDP facilitates the network management system to query and determine the communication status of the link.
- ♦ Web network management, CLI (Console, Telnet), SNMP (V1/V2/V3), Telnet and other diversified management and maintenance methods.

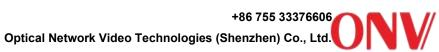
TECHNICAL SPECIFICATION

Model	ONV-IPS33168PFM	
Interface Characteristics		
	1*Console RS232 port(115200,N,8,1)	
Fixed Port	8*10/100/1000M PoE ports (Data/ Power)	
TIXEG FOIL	8*100/1000M uplink SFP fiber ports (Data)	
	2 set V+, V- redundant DC power port (6P industrial Phoenix terminal)	
Ethernet Port	Port 1-8 can support 10/100/1000Base-T auto-sensing, full/ half duplex	
Linemet Fort	MDI/ MDI-X self-adaption	
	10BASE-T: Cat3,4,5 UTP (≤100 meters)	
Twisted Pair Transmission	100BASE-TX: Cat5 or later UTP (≤100 meters)	
	1000BASE-T: Cat5e or later UTP (≤100 meters)	
Optical Fiber Port	Gigabit optical fiber port, default no include optical module (optional	
Optical Fiber Fort	single-mode/ multi-mode, single fiber/ dual fiber optical module. LC)	
Optical Fiber Port	Support Turbo overclocking 2.5G optical module expansion and ring	
Expansion	network	
Optical Cable/ Distance	Multi-mode: 850nm/ 0-550m, Single-mode: 1310nm/ 0-40km, 1550nm/	
Optical Cable/ Distance	0-120km.	
Chip Parameter		
Network Management	1.24	
Туре	L2+	
Notwork Protocol	IEEE 802.3 10BASE-T, IEEE 802.3i 10Base-T, IEEE 802.3u 100Base-TX,	
Network Protocol	IEEE 802.3ab 1000Base-T, IEEE 802.3z 1000Base-X, IEEE 802.3x	

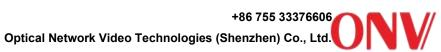


Forwarding Mode	Store and Forward (Full Wire Speed)	
Switching Capacity	52Gbps (non-blocking)	
Forwarding Rate@64byte	23.81Mpps	
CPU	416M	
DRAM	1G	
FLASH	128M	
MAC	8K	
Buffer Memory	4M	
Jumbo Frame	9.6K	
1501 " (System: SYS (Green), PoE: PoE (Green), Fiber port: L/A (Green),	
LED Indicator	Network: Link (Yellow)	
Dogat Switch	Yes, press and hold the switch for 10 seconds and release it to restore the	
Reset Switch	factory settings	
PoE& Power Supply		
PoE Port	Port 1-8	
	PoE power supply total power limit configuration	
PoE Management	Power delay start, PoE work and time scheduling	
PoE Management	Port PoE working status display, Port PoE output priority configuration	
	Port PoE output power distribution, PoE on/off, af/at power distribution	
Power Supply Pin	1/2(+) 3/6(-)	
Max Power Per Port	30W, IEEE 802.3 af/at	
Power Consumption	Standby<10W, Full load af<120W, at<240W	
Input Voltage/ Interface	DC48-57V, 6P industrial Phoenix terminal, support anti-reverse protection.	
Power Supply	No, optional 48V/120W or 48V/240W industrial power supply	
Physical Parameter		
Operation Temp/ Humidity	-40~+80°C, 5%~90% RH Non condensing	
Storage Temp/ Humidity	-40~+85°C, 5%~95% RH Non condensing	
Dimension (L*W*H)	165*148*54mm	
Net /Gross Weight	1.1kg/ 1.3kg	

Installation	Desktop, 35mm DIN Rail	
Certification & Warranty		
	IEC61000-4-3 (RS):10V/m (80-1000MHz)	
	FCC Part 15/CISPR22 (EN55022): Class A	
	IEC61000-6-2 (Common Industrial Standard)	
	IEC61000-4-9 (Pulsed magnet field): 1000A/m	
	IEC61000-4-10 (Damped oscillation): 30A/m 1MHz	
	IEC61000-4-12/18 (Shockwave): CM2.5kV, DM1kV	
Lightning Protection	Protection level: IP40, Lightning protection: 6KV 8/20us	
	IEC61000-4-4(EFT): Power cable: ±4kV, data cable: ±2kV	
	IEC61000-4-16 (Common-mode transmission): 30V, 300V, 1s	
	IEC61000-4-2 (ESD): ±8kV contact discharge, ±15kV air discharge	
	IEC61000-4-6 (Radio frequency transmission): 10V(150kHz~80MHz)	
	IEC61000-4-8 (Power frequency magnetic field): 100A/m, 1000A/m, 1s-3s	
	IEC61000-4-5 (Surge): Power cable: CM±4kV/ DM±2kV, data cable: ±4kV	
Mechanical Properties	IEC60068-2-6 (Anti Vibration), IEC60068-2-27 (Anti Shock),	
iviechanicai Properties	IEC60068-2-32 (Free Fall)	
Certification	CE mark, commercial, CE/LVD EN62368-1, FCC Part 15 Class A, RoHS	
Warranty	5 years, lifelong maintenance.	
Network Management Fea	ture	
	Port green Ethernet Energy-saving setting	
	Broadcast storm control based on port speed	
Interface	Port temperature protection setting, IEEE 802.3x flow control (Full duplex)	
	The speed limit of the message flow in the access port, mini particle size is	
	64Kbps.	
	ARP protocol max 1024 entries	
L3 Feature	Static routing/ default routing max 128 entries	
Lo realure	L2+ network management, IPV4/IPV6 dual stack management	
	L3 routing and forwarding, and communication between different network	

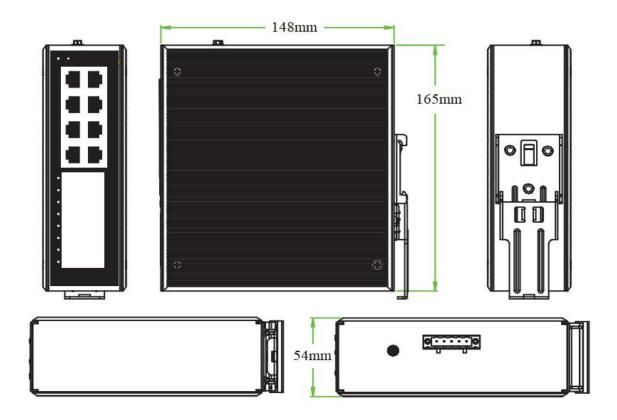


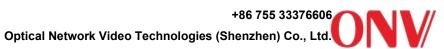
	segments and different VLAN	
VLAN	Access, Trunk, and Hybrid port configurations	
	Port-based VLAN (4K), IEEE802.1q, QinQ configuration	
	Voice VLAN, Protocol-based VLAN, MAC address-based VLAN	
Port Aggregation	LACP, Static aggregation, Max 8 aggregation groups and 8 ports per	
1 of the type of type of the type of the type of the type of type of the type of type of type of the type of type	group.	
Spanning Tree	STP (IEEE802.1d), RSTP (IEEE802.1w), MSTP (IEEE802.1s)	
5	G.8032 (ERPS), Recovery time less than 20ms. 250 Ring at most, Max	
Ring Network Protocol	250 devices per ring.	
	MLD Snooping, Multicast VLAN, IGMP Snooping v1/v2/v3, Max 1024	
Multicast	multicast groups, Fast log out	
Port Mirroring	Bidirectional data mirroring based on port	
	Flow-based Rate Limiting, Flow-based redirection	
	Queue Scheduling Algorithm (SP, WRR, SP+WRR)	
QoS	Flow-based Packet Filtering, 8*Output queues of each port	
	802.1p/ DSCP priority mapping, Diff-Serv QoS, Priority Mark/ Remark	
	ACL distribution based on port and VLAN	
	L2-L4 packet filtering function, matching the first 80 bytes message, and	
ACL	provides ACL definitions based on source MAC address, destination MAC	
	address, source IP address, destination IP address, IP protocol type,	
	TCP/UDP port, TCP/UDP port range, VLAN, etc.	
	Mac black holes, IP source protection	
	IEEE802.1X & MAC address authentication	
Security	Broadcast storm control, Backup for host datum	
	SSH 2.0, SSL, Port isolation, ARP message speed limit	
Occurry	User hierarchical management and password protection	
	Anti-DoS attack, AAA & RADIUS & TACACS+ certification	
	IP-MAC-VLAN-Port binding, ARP inspection, MAC learning limit	
DHCP	DHCP Client, DHCP Snooping, DHCP Server, DHCP Relay	



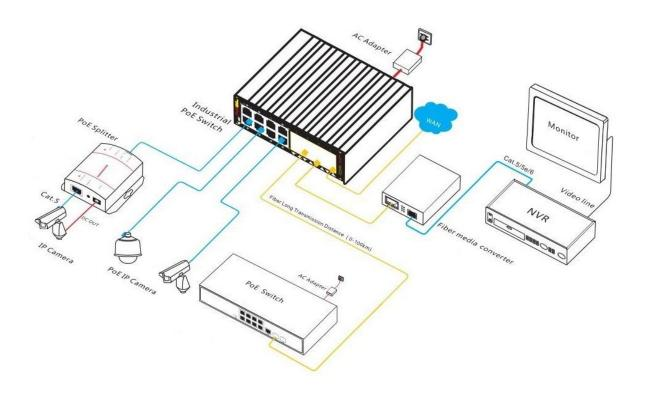
	NTP clock, One click restore, SNMP V1/V2/V3
	System work log, Web network management (https)
	Ping detection, Link Layer Discovery Protocol (LLDP)
Management	ONV-NMS platform cluster management (LLDP+SNMP)
	Cable status check, Viewing CPU Instant Utilization Status
	Console/ AUX Modem/ Telnet/ CLI command line configuration
	FTP, TFTP, Xmodem, SFTP file upload and download management
	Web browser: Mozilla Firefox 2.5 or higher, Google Chrome V42 or higher,
	Cat5 and above Ethernet cable
System	TCP/IP, network adapter, and network operating system (such as Microsoft
	Windows, Linux, Mac OS X) installed on each computer in the network
	Cat5 and above Ethernet cable

DIMENSION





APPLICATION



ORDERING INFORMATION

Model	Description	Recommended
Model	Description	Power Supply
	L2+ managed industrial PoE switch with	
ONV-IPS33168PFM	8*100/1000M SFP fiber ports and 8*10/100/1000M	
	RJ45 ports. Port 1-8 can support IEEE 802.3 af/at	400\\\/040\\\
	PoE standard. It can support dual DC redundant	120W/240W
	power input (Phoenix terminal connection) and DIN	
	rail mounting.	

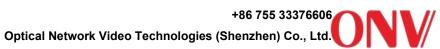
Note: The optical module and power supply are not included and need to be purchased.

PACKING LIST

	Content	Qty	Unit
Packing List	16-port Gigabit managed industrial PoE switch	1	Set
	RJ45-DB9 Adapter Cable	1	PC
	User Guide	1	PC
	Warranty Card and Certificate of Conformity	1	PC

OPTICAL MODULE

Product	Model	Description	Unit
	2630-G	Industrial SFP optical module, 1.25G multi-mode dual fiber 850nm, transmission distance: 550m, LC interface. supports DDM function and hot plugging.	PC
	2632-G	Industrial SFP optical module, 1.25G single-mode dual fiber 1310nm, transmission distance: 20km, LC interface. supports DDM function and hot plugging.	PC
1.25G	2612-T-G	Industrial SFP optical module, 1.25G single-mode single fiber TX1310nm/ RX1550nm, transmission distance: 20km, LC interface. supports DDM function and hot plugging.	PC
Optical Module	2613-R-G	Industrial SFP optical module, 1.25G single-mode single fiber TX1550nm/ RX1310nm, transmission distance: 20km, LC interface. supports DDM function and hot plugging.	PC
	2612-T-G-SC	Industrial SFP optical module, 1.25G single-mode single fiber TX1310nm/ RX1550nm, transmission distance: 20km, SC interface. supports DDM function and hot plugging.	PC
	2613-R-G-SC	Industrial SFP optical module, 1.25G single-mode single fiber TX1550nm/ RX1310nm, transmission distance: 20km, SC interface. supports DDM function and hot plugging.	PC



MANAN	onvcom.	com
¥ VV VV .	. OH V COIII.	.COIII

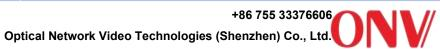
Power	2633	1.25G SFP optical module transfers to 10/100/1000M RJ45 port.	PC	
Module			. •	

POWER SUPPLY

Product	Model	Description	Unit
120W DIN Rail Industrial Power Supply	GWS-DP120-48	DIN Rail 120W single set of output power supply Input Voltage: AC100V~240V 50-60Hz, 2.3A Output Voltage: DC48V, 2.5A Operation Temperature: -40℃ to +70℃	PC
240W DIN Rail Industrial Power Supply	GWS-DP240-48	DIN Rail 240W single set of output power supply Input Voltage: AC100V~240V 50-60Hz, 3.0A Output Voltage: DC48V, 5.0A Operation Temperature: -40℃ to +70℃	PC

RELATED PRODUCT

Model	Description
	L2+ managed industrial PoE switch with 4*10/100/1000M RJ45 ports
ONV-IPS33064PFM	and 2*100/1000M uplink SFP fiber ports. Port 1-4 can support IEEE
ONV-1F333004F1 W	802.3 af/at PoE standard. It can support dual DC redundant power input
	(Phoenix terminal connection) and DIN rail mounting.
	L2+ managed industrial PoE switch with 4*10/100/1000M RJ45 ports
ONV-IPS33084PFM	and 4*100/1000M uplink SFP fiber ports. Port 1-4 can support IEEE
ONV-1F333004F1 WI	802.3 af/at PoE standard. It can support dual DC redundant power input
	(Phoenix terminal connection) and DIN rail mounting.
	L2+ managed industrial PoE switch with 8*10/100/1000M RJ45 ports
ONV-IPS33108PFM	and 2*100/1000M SFP fiber ports. Port 1-8 can support IEEE 802.3 af/at
	PoE standard. It can support dual DC redundant power input (Phoenix
	terminal connection) and DIN rail mounting.



www.	onvcom	.com
** ** ** .	OHIVOOHI	.00111

ONV-IPS33148PFM	L2+ managed industrial PoE switch with 10*10/100/1000M RJ45 ports	
	and 4*100/1000M uplink SFP fiber ports. Port 1-8 can support IEEE	
	802.3 af/at PoE standard. It can support dual DC redundant power input	
	(Phoenix terminal connection) and DIN rail mounting.	
	L2+ managed industrial PoE switch with 12*10/100/1000M RJ45 ports	
ONV-IPS33168PFM-4	and 4*100/1000M uplink SFP fiber ports. Port 1-8 can support IEEE	
GF	802.3 af/at PoE standard. It can support dual DC redundant power input	
	(Phoenix terminal connection) and DIN rail mounting.	

CONTACT US

ONV Optical Network Video Technologies (Shenzhen) Co., Ltd.

Tel: 0086-755-33376606

Fax: 0086-755-33376608

WeChat: ONV-PoE-IoT

Email: onv@onv.com.cn

Skype: onv@onv.com.cn

Website: www.onvcom.com

Headquarter Address: Room 1003, Block D, Terra Building, Futian District, Shenzhen

Factory Address: Building B3, Galaxy Artificial Intelligence Industrial Park, No. 333,

Zhongkai 6th Road, Chenjiang Street, Zhongkai High-tech Zone, Huizhou

