Product Datasheet

16-port 10G Uplink Managed Industrial Ethernet Switch

(ONV-IPS56168FM)



OVERVIEW

The ONV-IPS56168FM is a 10G uplink managed industrial Ethernet fiber switch independently developed by ONV. It has 8*10/100/1000Base-T adaptive RJ45 ports and 4*100/1000Base-X uplink SFP fiber ports and 4*1/10G uplink SFP+ fiber ports. Each port supports wire-speed forwarding.

The ONV-IPS56168FM has L3 network management functions, supports IPV4/ IPV6 management, dynamic routing and forwarding, complete security protection mechanism, perfect ACL/QoS strategy, and rich VLAN functions for easy management and maintenance. Supports multiple network redundancy protocols STP/RSTP/MSTP (<50ms) and (ITU-T G.8032) ERPS (<20ms) to improve link backup and network reliability. When a unidirectional network fails, communication can be quickly restored to ensure uninterrupted communication of important applications. Port management, routing address management, port flow control, VLAN division, IGMP, security strategy, and other



Use PoE, Choose ONV >>>

application business configurations can be performed through Web, CLI, SNMP, Telnet, and other network management methods according to application needs. It has excellent adaptability to industrial field environments (including mechanical stability, climate environment adaptability, electromagnetic environment adaptability, etc.). It is suitable for industrial scenarios such as intelligent transportation, rail transportation, power industry, mining, petroleum, shipping, metallurgy, and green energy construction to form economical, efficient, stable, and reliable communication networks.

FEATURE

Gigabit access, uplink 1/10G SFP+ fiber port

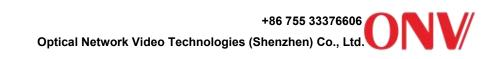
- ♦ Support non-blocking wire-speed forwarding.
- Support full-duplex based on IEEE 802.3x and half-duplex based on Backpressure.
- Support Gigabit RJ45 port and 1/10G uplink SFP+ fiber port combination, which enables users to flexibly build networking to meet the needs of various scenarios.

Strong business processing capability

- Support ERPS ring network and STP/ RSTP/ MSTP to eliminate layer 2 loops and realize link backup.
- Support IEEE802.1Q VLAN, Users can flexibly divide VLAN, Voice VLAN, and QinQ configuration according to their needs.
- Support static and dynamic aggregation to effectively increase link bandwidth, realize load balancing, link backup, and improve link reliability.
- Support QoS, port-based, 802.1P-based, and DSCP-based three priority modes and four queue scheduling algorithms: Equ, SP, WRR, and SP+WRR.
- Support ACL to filter data packets by configuring matching rule processing operations and time permissions, and provide flexible security access control policies.
- Support IGMP V1/V2/V3 multicast protocol, IGMP Snooping meets multi-terminal high-definition video surveillance and video conference access requirements.

Security

2



- ♦ Support port+MAC binding, IP+MAC+port binding functions.
- ♦ Support port isolation and port broadcast storm suppression.
- ♦ 802.1X authentication provides authentication functions for LAN computers and controls the authorization status of controlled ports according to the authentication results.

Stable and reliable

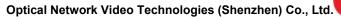
- \diamond CCC, CE, FCC, RoHS.
- \diamond The user-friendly panel can show the device status through the LED indicator of PWR, SYS, and Link.
- ♦ Low power consumption, aluminum alloy housing, and excellent heat dissipation to ensure the stable operation of the switch.

Easy O&M management

- Support CPU monitoring, memory monitoring, Ping detection, and cable length detection.
- ♦ HTTPS, SSLV3, SSHV1/V2, and other encryption methods are more secure in management.
- ♦ RMON, system log, and port traffic statistics are convenient for network optimization and transformation.
- LLDP is convenient for the network management system to query and judge the communication status of the link.
- Support diverse management and maintenance methods such as Web network management, CLI command line (Console, Telnet), SNMP (V1/V2/V3), Telnet, etc.

TECHNICAL SPECIFICATION

Model	ONV-IPS56168FM		
Interface Characteristics			
Fixed Port	1*Console port (115200, N, 8,1)		
3	+86 755 33376606 🦳 🚺 //		



	Power failure alarm switch port (FAULT)		
	8*10/100/1000Base-T RJ45 ports (Data)		
	4*1/10G uplink SFP+ fiber ports (Data)		
	4*100/1000Base-X uplink SFP fiber ports (Data)		
	2*DC12-48V input ports (support reverse connection protection)		
Ethernet Port	Port 1-8 can support 10/100/1000Base-T(X) auto-sensing, full/ half duplex		
Ethemet Port	MDI/ MDI-X self-adaption		
	10BASE-T: Cat3,4,5 UTP (≤100 meters)		
Twisted Pair Transmission	100BASE-TX: Cat5 or later UTP (≤100 meters)		
	1000BASE-T: Cat5e/6 or later UTP (≤100 meters)		
	Default no include optical module (optional single-mode/ multi-mode, single		
Optical Fiber Port	fiber/ dual fiber optical module. LC)		
Optical Fiber Port			
Expansion	Turbo overclocking 2.5G optical module expansion and ring network		
Onting! Oakle/ Distance	Multi-mode: 850nm/ 0-550m(1G), 850nm/ 0-300m (10G), Single-mode:		
Optical Cable/ Distance	1310nm/ 0-40km, 1550nm/ 0-120km		
Chip Parameter			
Network Management			
Туре	L3		
	IEEE 802.3 10BASE-T, IEEE 802.3i 10Base-T, IEEE 802.3u 100Base-TX,		
Network Protocol	IEEE 802.3ab 1000Base-T, IEEE 802.3z 1000Base-X, IEEE 802.3ae		
	10GBase-SR/LR, IEEE 802.3x		
Forwarding Mode	Store and forward (Full wire speed)		
Switching Capacity	128Gbps (non-blocking)		
Forwarding Rate@64byte	77.38Mpps		
CPU(Hz)	800M		
DRAM	1G		
FLASH	128M		
MAC	16K		

+86 755 33376606 Optical Network Video Technologies (Shenzhen) Co., Ltd.



Buffer Memory	12M		
Jumbo Frame	12K		
LED Indicator	System: SYS (Green), Network: Link (Yellow), Fiber port: L/A (Green)		
Reset Switch	Yes, press and hold the switch for 10 seconds and release it to restore the factory settings		
Power Supply			
Power Consumption	Standby<8W, Full load<15W		
	DC12-48V, 6Pin industrial Phoenix terminal, support anti-reverse		
Input Voltage/ Interface	protection.		
Power Supply	No, optional 24V/24W or 24V/36W industrial power supply		
Physical Parameter			
Operation Temp/ Humidity	-40~75°C, 5%~90% RH non condensing		
Storage Temp/ Humidity	-40~80°C, 5%~95% RH non condensing		
Dimension (L*W*H)	166*150*75mm		
Net /Gross Weight	1.8kg/ 2.1kg		
Installation	Desktop, 35mm DIN Rail		
Certification& Warranty			
	IEC61000-4-3 (RS):10V/m (80-1000MHz)		
	FCC Part 15/CISPR22 (EN55022): Class A		
	IEC61000-6-2 (Common Industrial Standard)		
	IEC61000-4-9 (Pulsed magnet field): 1000A/m		
	IEC61000-4-10 (Damped oscillation): 30A/m 1MHz		
Lightning Drotastian	IEC61000-4-12/18 (Shockwave): CM2.5kV, DM1kV		
Lightning Protection	Protection level: IP40, Lightning protection: 6KV 8/20us		
	IEC61000-4-4(EFT): Power cable: ±4kV, data cable: ±2kV		
	IEC61000-4-16 (Common-mode transmission): 30V, 300V, 1s		
	IEC61000-4-2 (ESD): ±8kV contact discharge, ±15kV air discharge		
	IEC61000-4-6 (Radio frequency transmission): 10V(150kHz~80MHz)		
	IEC61000-4-8 (Power frequency magnetic field): 100A/m, 1000A/m, 1s-3s		



IEC61000-4-5 (Surge): Power cable: CM±4kV/ DM±2kV, data ca				
Machanical Properties	IEC60068-2-6 (Anti Vibration), IEC60068-2-27 (Anti Shock),			
Mechanical Properties	IEC60068-2-32 (Free Fall)			
Certification	CE mark, commercial, CE/LVD EN62368-1, FCC Part 15 Class A, RoHS			
Warranty	5 years, lifelong maintenance.			
Network Management Feature				
	Port real-time flow management (Flow Interval)			
	Broadcast storm suppression based on port rate			
	SFP optical module DDMI real-time digital diagnosis			
Interface	Port EEE Green Ethernet Energy-Saving configuration and status view			
	IEEE802.3x flow control (Full duplex), Port exception protection mechanism			
	Limit the rate of packet traffic on incoming and outgoing ports, the mini			
	granularity is 16Kbps and max 1Gbps			
	Pingv6, Telnetv6, TFTPv6, DNSv6, ICMPv6			
	VLANIF interfaces for IPV4/IPV6, up to 64 entries			
	IPV4/IPV6 static routing/default routing, up to 64 entries			
	NG protocol max 1000 entries, ARP protocol max 1000 entries			
L3 Feature	IPV4 equal cost routing, VRRP for IPV4/IPV6, up to 255 entries			
	IPV4 dynamic routing, RIPv1/v2, OSPFv2, routing 2000 entries			
	L3 network management function, IPV4/ IPV6 dual-stack management			
	L3 routing and forwarding, support communication between different			
	network segments and different VLAN			
	Port configuration of Access, Trunk, Hybrid, IEEE 802.1q			
VLAN	Voice VLAN, GVRP VLAN protocol, Port-based VLAN (4K)			
	Protocol-based VLAN, MAC address-based VLAN, QinQ configuration			
Port Aggregation	LACP dynamic aggregation, Static aggregation, Max 8 aggregation groups			
Port Aggregation	and max 8 ports per group.			
Spanning Tree	STP BPDU Guard, BPDU filtering and BPDU forwarding			
	STP (IEEE802.1d), RSTP (IEEE802.1w), MSTP (IEEE802.1s)			
6	+86 755 33376606			

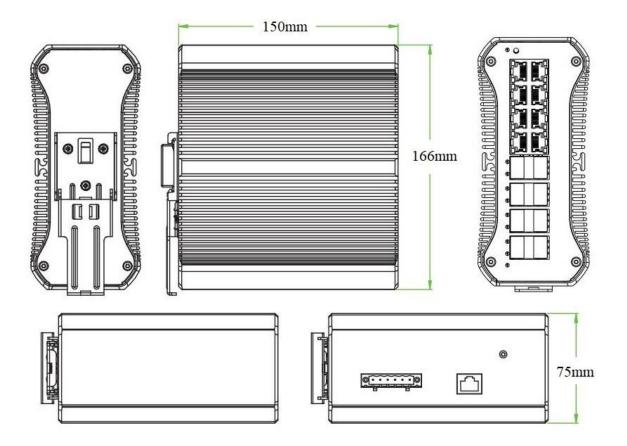
+86 755 33376606 Optical Network Video Technologies (Shenzhen) Co., Ltd.

ERPS Ring Network	ERPS ring network, Recovery time less than 20ms, ITU-T G.8032	
N 4. 14: 4	Multicast VLAN, User quick log out, MLD Snooping, MVR (Multicast VLAN	
Multicast	Registration), IGMP Snooping v1/v2/v3 and 1024 multicast groups at most	
Mirroring	Bidirectional traffic mirroring for basic ports	
Minoring	one-to-multiple mirroring, supports up to 4 port sessions	
	Flow-based Rate Limiting, Flow-based redirection	
QoS	Queue Scheduling Algorithm (SP, WRR, SP+WRR)	
QUO	Flow-based Packet Filtering, 8*Output queues of each port	
	802.1p/DSCP priority mapping, Diff-Serv QoS, Priority Mark/Remark	
	ACL is issued based on port and VLAN	
	L2-L4 packet filtering function can match the first 80 bytes of the message	
ACL	and provide ACL definition based on source MAC address, destination	
	MAC address, source IP address, destination IP address, IP protocol type,	
	TCP/UDP port range, VLAN, etc.	
	Port based IEEE802.1X authentication	
	Port isolation, IP Source Guard function	
	SSL guarantees data transmission security	
	Quad binding function of IP+MAC+VLAN+ports	
	MAC address learning limit, MAC address black hole	
Security	Anti DoS attack, Port broadcast message suppression	
Geodity	Hierarchical user management and password protection	
	SSH 2.0 provides a secure encrypted channel for user login	
	Host data backup mechanism, ARP intrusion detection function	
	IP source address protection, ARP message speed limit function	
	Support AAA, RADIUS, TACACS+ authentication (only supports	
	authentication, not authorization and accounting)	
DHCP	DHCP Client, DHCP Snooping, DHCP Server	
Management	System work log, Link Layer Discovery Protocol	
Managomont	HTTP, TFTP file upload and download management	

+86 755 33376606 Optical Network Video Technologies (Shenzhen) Co., Ltd.

	NTP clock, Cable length detection, SNMP V1/V2/V3	
	Ping detection, Web network management (HTTPS)	
	ONV-NMS platform cluster management (LLDP+SNMP)	
	One click recovery, View CPU real-time utilization status	
	Console/ SSH/ Telnet/ CLI command line configuration	
	Web browser: Mozilla Firefox 2.5 or higher, Google Chrome V42 or higher,	
	Cat5 and above Ethernet cable	
System	TCP/IP, network adapter, and network operating system (such as Microsoft	
	Windows, Linux, Mac OS X) installed on each computer in the network	
	Cat5 and above Ethernet cable	

DIMENSION





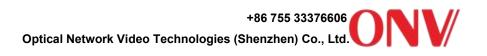


APPLICATION

ORDERING INFORMATION

Model	Description	Recommended Power Supply
ONV-IPS56168FM	L3 managed industrial Ethernet switch with 8*10/100/1000M RJ45 ports and 4*100/1000M uplink SFP fiber ports and 4*1/10G uplink SFP+ fiber ports. It can support dual DC redundant power input (Phoenix terminal connection) and DIN rail mounting.	24W/36W

Note: The optical module and power supply are not included and need to be purchased.

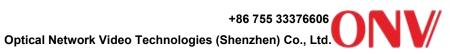


PACKING LIST

	Content		Unit
Packing List	16-port 10G uplink managed industrial Ethernet switch	1	Set
	RJ45-DB9 Adapter Cable	1	PC
	User Guide	1	PC
	Warranty Card and Certificate of Conformity	1	PC

OPTICAL MODULE

Product	Model	Description	Unit
	2630-G	Industrial SFP optical module, 1.25G multi-mode dual fiber 850nm, transmission distance: 550m, LC interface. supports DDM function and hot plugging.	PC
	2632-G	Industrial SFP optical module, 1.25G single-mode dual fiber 1310nm, transmission distance: 20km, LC interface. supports DDM function and hot plugging.	PC
1.25G	2612-T-G	Industrial SFP optical module, 1.25G single-mode single fiber TX1310nm/ RX1550nm, transmission distance: 20km, LC interface. supports DDM function and hot plugging.	PC
Optical Module	2613-R-G	Industrial SFP optical module, 1.25G single-mode single fiber TX1550nm/ RX1310nm, transmission distance: 20km, LC interface. supports DDM function and hot plugging.	PC
	2612-T-SC-G	Industrial SFP optical module, 1.25G single-mode single fiber TX1310nm/ RX1550nm, transmission distance: 20km, SC interface. supports DDM function and hot plugging.	PC
	2613-R-SC-G	Industrial SFP optical module, 1.25G single-mode single fiber TX1550nm/ RX1310nm, transmission distance: 20km, SC interface. supports DDM function and hot plugging.	PC



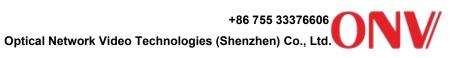
10G Optical Module	6630-G	Industrial SFP+ optical module, 10G multi-mode dual fiber 850nm, transmission distance: 300m, LC interface. supports DDM function and hot plugging.	PC
	7832-G	Industrial SFP+ optical module, 10G single-mode dual fiber 1310nm, transmission distance: 20km, LC interface. supports DDM function and hot plugging.	PC
	7832-33-G	Industrial SFP+ optical module, 10G single-mode single fiber TX1330nm/ RX1270nm, transmission distance: 20km, LC interface. supports DDM function and hot plugging.	PC
	7832-27-G	Industrial SFP+ optical module, 10G single-mode single fiber TX1270nm/ RX1330nm, transmission distance: 20km, LC interface. supports DDM function and hot plugging.	PC

POWER SUPPLY

Product	Model	Description	Unit
24W DIN Rail Industrial Power Supply	GWS-DP24-24	DIN Rail 24W single set of output power supply Input Voltage: AC100V-240V 50-60Hz, 0.35A Output Voltage: DC24V, 1.0A Operation Temperature: -40°C to 70°C	PC
36W DIN Rail Industrial Power Supply	GWS-DP36-24	DIN Rail 36W single set of output power supply Input Voltage: AC100V-240V 50-60Hz, 0.56A Output Voltage: DC24V, 1.5A Operation Temperature: -40°C to 70°C	PC

CONTACT US ONV Optical Network Video Technologies (Shenzhen) Co., Ltd. Tel: 0086-755-33376606

Fax: 0086-755-33376608





WeChat: ONV-PoE-IoT

Email: onv@onv.com.cn

Skype: onv@onv.com.cn

Teams: onv@onv.com.cn

Website: www.onvcom.com

Headquarter Address: Room 1003, Block D, Terra Building, Futian District, Shenzhen

Factory Address: Building B3, Galaxy Artificial Intelligence Industrial Park, No. 333,

Zhongkai 6th Road, Chenjiang Street, Zhongkai High-tech Zone, Huizhou



