Product Datasheet

16-port 10G Uplink Managed Industrial PoE Switch

(ONV-IPS56168PFM-4TF)



OVERVIEW

The ONV-IPS56168PFM-4TF is a 10G uplink managed industrial PoE switch independently developed by ONV. It has 12*10/100/1000Base-T adaptive RJ45 ports and 4*1/10G uplink SFP+ fiber ports. Port 1-8 can support the IEEE 802.3 af/at PoE standard, and the single-port max PoE power is 30W. As a PoE power supply device, it can automatically detect and recognize the power-receiving equipment that meets the standard and supply power through the network cable. It can supply power to PoE terminal equipment such as wireless APs, IP cameras, VoIP phones, and industrial sensors through a network cable. It also meets the network environment that needs a high-density PoE power supply. It is suitable for intelligent transportation, rail transit, electric power, mining, metallurgy, green energy, and industrial scenes such as construction, setting up a cost-effective and stable communication network.

The ONV-IPS56168PFM-4TF has L3 network management function, supports IPV4/IPV6

management, dynamic routing and forwarding, complete security protection mechanism, complete ACL/QoS policy, rich VLAN functions, and is easy to manage and maintain. Supports multiple network redundancy protocols STP/ RSTP/ MSTP (<50ms) and (ITU-T G.8032) ERPS (<20ms) to improve link backup and network reliability. When a one-way network fails, communication can be quickly restored to ensure important, uninterrupted application communication. According to the application needs, port management, routing address management, port flow control, VLAN division, IGMP, security policy, and other application services are configured through network management methods such as Web, CLI, SNMP, Telnet, etc.

FEATURE

■ Gigabit access, uplink 1/10G SFP+ fiber port

- Support non-blocking wire-speed forwarding.
- ♦ Support full-duplex based on IEEE 802.3x and half-duplex based on Backpressure.
- ♦ Support Gigabit RJ45 port and 1/10G uplink SFP+ fiber port combination, which enables users to flexibly build networking to meet the needs of various scenarios.

■ Smart PoE power supply

- ◇ PoE network management, realize PoE port power allocation, port power status viewing, time scheduling, etc.
- Comply with IEEE 802.3 af/at PoE standard, automatically identify PoE devices for power supply, and not damage non-PoE devices.
- ♦ The PoE port supports the priority mechanism. When the remaining power is insufficient, the power of the high-priority port is given priority to avoid overloading of the device.
- 8*10/100/1000Base-T RJ45 ports support PoE power, meeting the PoE power
 requirements of security monitoring, industrial automation systems, wireless coverage
 and other scenarios.

Strong business processing capability



- ♦ Support ERPS ring network and STP/ RSTP/ MSTP to eliminate layer 2 loops and realize link backup.
- Support IEEE802.1Q VLAN, Users can flexibly divide VLAN, Voice VLAN, and QinQ configuration according to their needs.
- Support static and dynamic aggregation to effectively increase link bandwidth, realize load balancing, link backup, and improve link reliability.
- Support QoS, port-based, 802.1P-based, and DSCP-based three priority modes and four queue scheduling algorithms: Equ, SP, WRR, and SP+WRR.
- Support ACL to filter data packets by configuring matching rule processing operations and time permissions, and provide flexible security access control policies.
- ♦ Support IGMP V1/V2/V3 multicast protocol, IGMP Snooping meets multi-terminal high-definition video surveillance and video conference access requirements.

Security

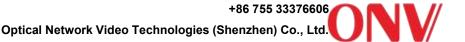
- ♦ Support port+MAC binding, IP+MAC+port binding functions.
- ♦ Support port isolation and port broadcast storm suppression.
- 802.1X authentication provides authentication functions for LAN computers and
 controls the authorization status of controlled ports according to the authentication
 results.

■ Stable and reliable

- ♦ CCC, CE, FCC, RoHS.
- ♦ The user-friendly panel can show the device status through the LED indicator of PWR, SYS, Link, L/A, and PoE.
- ♦ Low power consumption, aluminum alloy housing, and excellent heat dissipation to ensure the stable operation of the switch.

■ Easy O&M management

Support CPU monitoring, memory monitoring, Ping detection, and cable length detection.



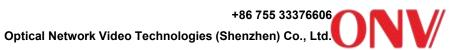
- ♦ HTTPS, SSLV3, SSHV1/V2, and other encryption methods are more secure in management.
- ♦ RMON, system log, and port traffic statistics are convenient for network optimization and transformation.
- ♦ LLDP is convenient for the network management system to query and judge the communication status of the link.
- ♦ Support diverse management and maintenance methods such as Web network management, CLI command line (Console, Telnet), SNMP (V1/V2/V3), Telnet, etc.

TECHNICAL SPECIFICATION

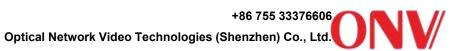
Model	ONV-IPS56168PFM-4TF			
Interface Characteristics				
	1*Console port (115200, N, 8,1)			
	Power failure alarm switch port (FAULT)			
Fixed Port	4*1/10G uplink SFP+ fiber ports (Data)			
TIXEU FOIL	4*10/100/1000Base-T uplink RJ45 ports (Data)			
	8*10/100/1000Base-T PoE ports (Data/ Power)			
	2*DC48-57V input ports (support reverse connection protection)			
Ethernet Port	Port 1-12 can support 10/100/1000Base-T(X) auto-sensing, full/ half duplex			
Luiemet Fort	MDI/ MDI-X self-adaption			
	10BASE-T: Cat3,4,5 UTP (≤100 meters)			
Twisted Pair Transmission	100BASE-TX: Cat5 or later UTP (≤100 meters)			
	1000BASE-T: Cat5e/6 or later UTP (≤100 meters)			
Optical Fiber Port	Default no include optical modules (optional order single-mode/ multi-mode,			
Optical Fiber Port	single fiber/ dual fiber optical module. LC)			
Optical Fiber Port	Turbo overclocking 2.5C entired module expension and ring naturals			
Expansion	Turbo overclocking 2.5G optical module expansion and ring network			
Optical Cable/ Distance	Multi-mode: 850nm/ 0-550m(1G), 850nm/ 0-300m (10G), Single-mode:			

	1310nm/ 0-40km, 1550nm/ 0-120km			
Chip Parameter				
Network Management Type	L3			
	IEEE 802.3 10BASE-T, IEEE 802.3i 10Base-T, IEEE 802.3u 100Base-TX,			
Network Protocol	IEEE 802.3ab 1000Base-T, IEEE 802.3z 1000Base-X, IEEE 802.3ae			
	10GBase-SR/LR, IEEE 802.3x			
Forwarding Mode	Store and Forward (Full wire speed)			
Switching Capacity	128Gbps (non-blocking)			
Forwarding Rate@64byte	77.38Mpps			
CPU	800M			
DRAM	1G			
FLASH	128M			
MAC	16K			
Buffer Memory	12M			
Jumbo Frame	12K			
LED Indicator	System: SYS (Green), Network: Link (Yellow), PoE: PoE (Green), Fiber			
LLD Indicator	port: L/A (Green)			
Reset Switch	Yes, press and hold the switch for 10 seconds and release it to restore the			
recor ewiton	factory settings			
PoE& Power Supply				
PoE Port	Port 1-8			
PoE Management	Port PoE real-time load power display, Port PoE output on/off, PoE work			
T OE Management	and time scheduling			
Power Supply Pin	1/2(+) 3/6 (-)			
Max Power Per Port	30W, IEEE802.3af/at			
Power Consumption	Standby<13W, full load af<120W, at<240W			
Input Voltage/ Interface	DC48-57V, 6P industrial Phoenix terminal, support anti-reverse protection.			
Power Supply	No, optional 48V/120W or 48V/240W industrial power supply			

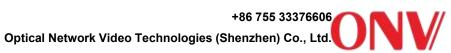
Physical Parameter					
Operation Temp/ Humidity					
Storage Temp/ Humidity	-40~80°C, 5%~95% RH non condensing				
Dimension (L*W*H)	166*150*75mm				
Net /Gross Weight	1.8kg/ 2.1kg				
Installation	Desktop, 35mm DIN Rail				
Certification& Warranty					
,	IEC61000-4-3 (RS):10V/m (80-1000MHz)				
	FCC Part 15/CISPR22 (EN55022): Class A				
	IEC61000-6-2 (Common Industrial Standard)				
	IEC61000-4-9 (Pulsed magnet field): 1000A/m				
	IEC61000-4-10 (Damped oscillation): 30A/m 1MHz				
	IEC61000-4-12/18 (Shockwave): CM2.5kV, DM1kV				
Lightning Protection	Protection level: IP40, Lightning protection: 6KV 8/20us				
	IEC61000-4-4(EFT): Power cable: ±4kV, data cable: ±2kV				
	IEC61000-4-16 (Common-mode transmission): 30V, 300V, 1s				
	IEC61000-4-2 (ESD): ±8kV contact discharge, ±15kV air discharge				
	IEC61000-4-6 (Radio frequency transmission): 10V(150kHz~80MHz)				
	IEC61000-4-8 (Power frequency magnetic field): 100A/m, 1000A/m, 1s-3s				
	IEC61000-4-5 (Surge): Power cable: CM±4kV/ DM±2kV, data cable: ±4kV				
M 1 : 15 : :	IEC60068-2-6 (Anti Vibration), IEC60068-2-27 (Anti Shock),				
Mechanical Properties	IEC60068-2-32 (Free Fall)				
Certification	CE mark, commercial, CE/LVD EN62368-1, FCC Part 15 Class A, RoHS				
Warranty	5 years, lifelong maintenance.				
Network Management Fea	ture				
	Port real-time flow management (Flow Interval)				
Interface	Broadcast storm suppression based on port rate				
Interface	SFP optical module DDMI real-time digital diagnosis				
	Port EEE Green Ethernet Energy-Saving configuration and status view				



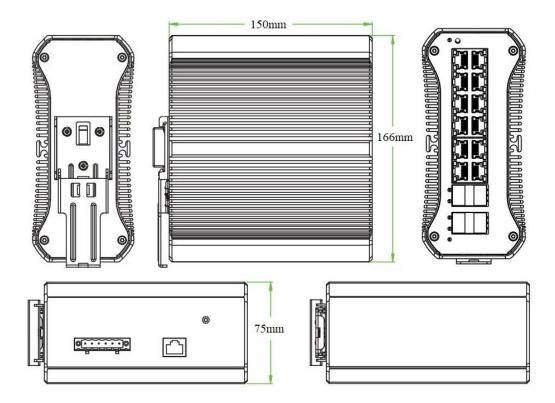
	IEEE802.3x flow control (Full duplex), Port exception protection mechanism		
	Limit the rate of packet traffic on incoming and outgoing ports, the mini		
	granularity is 16Kbps and max 1Gbps		
	Pingv6, Telnetv6, TFTPv6, DNSv6, ICMPv6		
	VLANIF interfaces for IPV4/IPV6, up to 64 entries		
	IPV4/IPV6 static routing/default routing, up to 64 entries		
	NG protocol max 1000 entries, ARP protocol max 1000 entries		
L3 Feature	IPV4 equal cost routing, VRRP for IPV4/IPV6, up to 255 entries		
	IPV4 dynamic routing, RIPv1/v2, OSPFv2, routing 2000 entries		
	L3 network management function, IPV4/ IPV6 dual-stack management		
	L3 routing and forwarding, support communication between different		
	network segments and different VLAN		
	Port configuration of Access, Trunk, Hybrid, IEEE 802.1q		
VLAN	Voice VLAN, GVRP VLAN protocol, Port-based VLAN (4K)		
	Protocol-based VLAN, MAC address-based VLAN, QinQ configuration		
Dort Assurantion	LACP dynamic aggregation, Static aggregation, Max 8 aggregation groups		
Port Aggregation	and max 8 ports per group.		
Co anning Trac	STP BPDU Guard, BPDU filtering and BPDU forwarding		
Spanning Tree	STP (IEEE802.1d), RSTP (IEEE802.1w), MSTP (IEEE802.1s)		
ERPS Ring Network	ERPS ring network, Recovery time less than 20ms, ITU-T G.8032		
Multicast	Multicast VLAN, User quick log out, MLD Snooping, MVR (Multicast VLAN		
Mullicast	Registration), IGMP Snooping v1/v2/v3 and 1024 multicast groups at most		
Mirrorina	Bidirectional traffic mirroring for basic ports		
Mirroring	one-to-multiple mirroring, supports up to 4 port sessions		
	Flow-based Rate Limiting, Flow-based redirection		
0.08	Queue Scheduling Algorithm (SP, WRR, SP+WRR)		
QoS	Flow-based Packet Filtering, 8*Output queues of each port		
	802.1p/DSCP priority mapping, Diff-Serv QoS, Priority Mark/Remark		
ACL	ACL is issued based on port and VLAN		



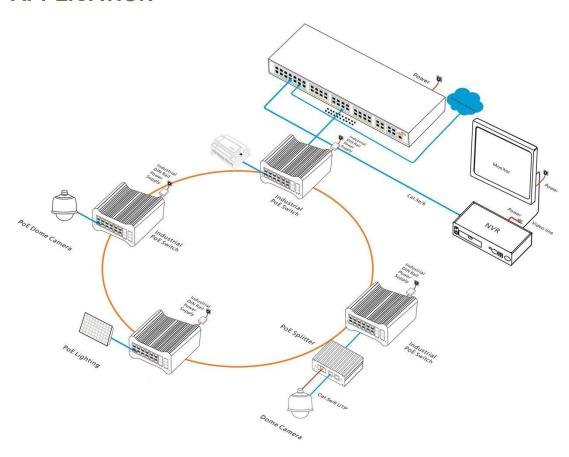
	L2-L4 packet filtering function can match the first 80 bytes of the message			
	and provide ACL definition based on source MAC address, destination			
	MAC address, source IP address, destination IP address, IP protocol type,			
	TCP/UDP port range, VLAN, etc.			
	Port based IEEE802.1X authentication			
	Port isolation, IP Source Guard function			
	SSL guarantees data transmission security			
	Quad binding function of IP+MAC+VLAN+ports			
	MAC address learning limit, MAC address black hole			
0 "	Anti DoS attack, Port broadcast message suppression			
Security	Hierarchical user management and password protection			
	SSH 2.0 provides a secure encrypted channel for user login			
	Host data backup mechanism, ARP intrusion detection function			
	IP source address protection, ARP message speed limit function			
	Support AAA, RADIUS, TACACS+ authentication (only supports			
	authentication, not authorization and accounting)			
DHCP	DHCP Client, DHCP Snooping, DHCP Server			
	System work log, Link Layer Discovery Protocol			
	HTTP, TFTP file upload and download management			
	NTP clock, Cable length detection, SNMP V1/V2/V3			
Management	Ping detection, Web network management (HTTPS)			
	ONV-NMS platform cluster management (LLDP+SNMP)			
	One click recovery, View CPU real-time utilization status			
	Console/ SSH/ Telnet/ CLI command line configuration			
	Web browser: Mozilla Firefox 2.5 or higher, Google Chrome V42 or higher,			
	Cat5 and above Ethernet cable			
System	TCP/IP, network adapter, and network operating system (such as Microsoft			
	Windows, Linux, Mac OS X) installed on each computer in the network Cat5			
	and above Ethernet cable			



DIMENSION



APPLICATION



ORDERING INFORMATION

Model	Description	Recommended Power Supply	
ONV-IPS56168PFM-4TF	L3 managed industrial PoE switch with 12*10/100/1000M RJ45 ports and 4*1/10G uplink SFP+ fiber ports. Port 1-8 can support IEEE 802.3 af/at PoE standard. It can support dual DC redundant power input (Phoenix terminal connection) and DIN rail mounting.	120W/240W	
Note: The optical module and power supply are not included and need to be purchased.			

PACKING LIST

	Content	Qty	Unit
Packing List	16-port 10G uplink managed industrial PoE switch	1	Set
	RJ45-DB9 Adapter Cable	1	PC
	User Guide	1	PC
	Warranty Card and Certificate of Conformity	1	PC

OPTICAL MODULE

Product	Model	Description	
		Industrial SFP optical module, 1.25G multi-mode dual fiber	
	2630-G	850nm, transmission distance: 550m, LC interface. supports	PC
1.25G		DDM function and hot plugging.	
Optical		Industrial SFP optical module, 1.25G single-mode dual fiber	
Module	2632-G	1310nm, transmission distance: 20km, LC interface. supports	PC
		DDM function and hot plugging.	
	2612-T-G	Industrial SFP optical module, 1.25G single-mode single fiber	PC

		TX1310nm/ RX1550nm, transmission distance: 20km, LC interface. supports DDM function and hot plugging.			
	2613-R-G	Industrial SFP optical module, 1.25G single-mode single fiber TX1550nm/ RX1310nm, transmission distance: 20km, LC interface. supports DDM function and hot plugging.	PC		
	2612-T-SC-G	Industrial SFP optical module, 1.25G single-mode single fiber TX1310nm/ RX1550nm, transmission distance: 20km, SC interface. supports DDM function and hot plugging.	PC		
	2613-R-SC-G	Industrial SFP optical module, 1.25G single-mode single fiber TX1550nm/ RX1310nm, transmission distance: 20km, SC interface. supports DDM function and hot plugging.	PC		
10G Optical Module	6630-G	Industrial SFP+ optical module, 10G multi-mode dual fiber 850nm, transmission distance: 300m, LC interface. supports DDM function and hot plugging.	PC		
	7832-G	Industrial SFP+ optical module, 10G single-mode dual fiber 1310nm, transmission distance: 20km, LC interface. supports DDM function and hot plugging.	PC		
	7832-33-G	Industrial SFP+ optical module, 10G single-mode single fiber TX1330nm/ RX1270nm, transmission distance: 20km, LC interface. supports DDM function and hot plugging.	PC		
	7832-27-G	Industrial SFP+ optical module, 10G single-mode single fiber TX1270nm/ RX1330nm, transmission distance: 20km, LC interface. supports DDM function and hot plugging.	PC		

POWER SUPPLY

Product	Model	Description	Unit
120W DIN Rail Industrial Power Supply	GWS-DP120-48	DIN Rail 120W single set of output power supply Input Voltage: AC100V-240V 50-60Hz, 2.3A Output Voltage: DC48V, 2.5A Operation Temperature: -40℃ to 70℃	PC
240W DIN Rail Industrial Power Supply	GWS-DP240-48	DIN Rail 240W single set of output power supply Input Voltage: AC100V-240V 50-60Hz, 3.0A Output Voltage: DC48V, 5.0A Operation Temperature: -40℃ to 70℃	PC

CONTACT US

ONV Optical Network Video Technologies (Shenzhen) Co., Ltd.

Tel: 0086-755-33376606

Fax: 0086-755-33376608

WeChat: ONV-PoE-IoT

Email: onv@onv.com.cn

Skype: onv@onv.com.cn

Teams: onv@onv.com.cn

Website: www.onvcom.com

Headquarter Address: Room 1003, Block D, Terra Building, Futian District, Shenzhen

Factory Address: Building B3, Galaxy Artificial Intelligence Industrial Park, No. 333,

Zhongkai 6th Road, Chenjiang Street, Zhongkai High-tech Zone, Huizhou

